



## **MEN'S CHAMPIONSHIP**

| MCA  |  |                        | Points |    | Pool      |       |
|------|--|------------------------|--------|----|-----------|-------|
|      | MCA  | R1                     | R2     | R3 | Pt. Total | Place |
| 1    | Colorado State   | 1                      |        | 3  | 4         | 2nd   |
| 2    | San Jose State   |                        | 0      | 0  | 0         | 3rd   |
| 3    | North Carolina   | 1                      | 3      |    | 4         | 1st   |
|      |  |                        |        |    | Sco       | ore   |
| MCA1 | Colorado State vs North Carolina Thu • 8:00am • Field #2 |                        |        |    |           | 2     |
| MCA2 | North Carolina vs San Jose State Thu • 1:15pm • Field #8 |                        |        |    |           | 1     |
| MCA3 | San Jose State vs C                                      | Colorado<br>30pm • Fie |        |    | 2         | 3     |

| MCC  |  |                          | Points |    | Pool      |       |  |  |
|------|--|--------------------------|--------|----|-----------|-------|--|--|
|      | МСС  | R1                       | R2     | R3 | Pt. Total | Place |  |  |
| 1    | Michigan                                       | 3                        |        | 3  | 6         | 1st   |  |  |
| 2    | Fordham  |                          | 3      | 0  | 3         | 2nd   |  |  |
| 3    | Arizona  | 0                        | 0      |    | 0         | 3rd   |  |  |
|      |  |                          |        |    |           | Score |  |  |
| мссі | Michigan vs Arizona<br>Thu • 8:00am • Field #8 |                          |        |    |           | 2     |  |  |
| MCC2 | Arizona vs Fordham Thu • 1:15pm • Field #2     |                          |        |    |           | 3     |  |  |
| МССЗ | Fordham vs Michig<br>Thu • 6:                  | <b>jan</b><br>30pm • Fie | ld #9  |    | 1         | 2     |  |  |

|      | MCE                     |             | 1 011123 |    |           | Pool  |
|------|-------------------------|-------------|----------|----|-----------|-------|
|      | MOL                     | R1          | R2       | R3 | Pt. Total | Place |
| 1    | UC Davis                | 3           |          | 3  | 6         | 1st   |
| 2    | Michigan State          |             | 3        | 0  | 3         | 2nd   |
| 3    | UTRGV                   | 0           | 0        |    | 0         | 3rd   |
|      |                         | Score       |          |    |           |       |
| MCE1 | UC Davis vs UTRGV       | /           |          |    | ,         |       |
|      | Thu • 9:                | 45am • Fiel | ld #2    |    | 1         | 0     |
| MCE2 | UTRGV vs Michiga        | n State     |          |    | 0         |       |
|      | Thu • 3:00pm • Field #8 |             |          |    |           | 4     |
| MCE3 | Michigan State vs       | UC Davis    | ;        |    | 0         | _     |
|      | Thu • 8:15pm • Field #3 |             |          |    |           | 1     |
|      |                         |             |          |    |           |       |

|      | MCC   |       | Points |    |           | Pool  |
|------|---|-------|--------|----|-----------|-------|
|      | MCG   | R1    | R2     | R3 | Pt. Total | Place |
| 1    | Wisconsin   | 3     |        | 3  | 6         | 1st   |
| 2    | Texas Tech  |       | 0      | 0  | 0         | 3rd   |
| 3    | Cal Poly  | 0     | 3      |    | 3         | 2nd   |
|      |   | Score |        |    |           |       |
| MCG1 | Wisconsin vs Cal P<br>Thu • 9:4                         | 1     | 0      |    |           |       |
| MCG2 | Cal Poly vs Texas Tech Thu • 3:00pm • Field #2          |       |        |    |           | 1     |
| MCG3 | McG3 Texas Tech vs Wisconsin<br>Thu • 8:15pm • Field #9 |       |        |    |           | 4     |

|   | MCD   |    | Points |    |           | Pool  |
|---|---|----|--------|----|-----------|-------|
| МСВ   |   | R1 | R2     | R3 | Pt. Total | Place |
| 1   | Virginia Tech   | 3  |        | 0  | 3         | 1st   |
| 2   | Oregon  |    | 0      | 3  | 3         | 2nd   |
| 3   | Illinois "Orange"   | 0  | 3      |    | 3         | 3rd   |
|   |   |    |        |    |           | ore   |
| МСВ1  | Virginia Tech vs Illinois "Orange"<br>Thu • 8:00am • Field #3 |    |        |    |           | 1     |
| MCB2 Illinois "Orange" vs Oregon<br>Thu • 1:15pm • Field #9 |   |    |        |    | 1         | 0     |
| МСВЗ  | MCB3 Oregon vs Virginia Tech<br>Thu • 6:30pm • Field #2       |    |        |    | 2         | 1     |

|      | MCD                         | Points      |       |    |           | Pool  |
|------|-----------------------------|-------------|-------|----|-----------|-------|
|      | MCD                         |             | R2    | R3 | Pt. Total | Place |
| 1    | Virginia                    | 0           |       | 3  | 3         | 2nd   |
| 2    | Pittsburgh                  |             | 0     | 0  | 0         | 3rd   |
| 3    | BYU                         | 3           | 3     |    | 6         | 1st   |
|      |                             |             |       |    |           |       |
| MCD1 | Virginia vs BYU             |             |       |    | 0         | 4     |
|      | Thu • 8:0                   | 00am • Fiel | ld #9 |    | 2         | 4     |
| MCD2 | BYU vs Pittsburgh           |             |       |    | 3         |       |
|      | Thu • 1:15pm • Field #3     |             |       |    |           | 0     |
| MCD3 | MCD3 Pittsburgh vs Virginia |             |       |    | 0         | 1     |
|      | Thu • 6:                    | 30pm • Fiel | ld #8 |    | U         | '     |

| MCF  |  |       |    |    |           | Pool  |
|------|--|-------|----|----|-----------|-------|
|      | MCF  | R1    | R2 | R3 | Pt. Total | Place |
| 1    | Delaware                                     | 0     |    | 0  | 0         | 3rd   |
| 2    | Colorado                                     |       | 0  | 3  | 3         | 2nd   |
| 3    | Ohio State                                   | 3     | 3  |    | 6         | 1st   |
|      |  | Score |    |    |           |       |
| MCF1 | Delaware vs Ohio S<br>Thu • 9:               | 0     | 1  |    |           |       |
| MCF2 | Ohio State vs Color<br>Thu • 3:0             | 3     | 0  |    |           |       |
| MCF3 | Colorado vs Delaware Thu • 8:15pm • Field #2 |       |    |    |           | 1     |

|      | MOU   |                  | Points |    |           | Pool  |  |
|------|---|------------------|--------|----|-----------|-------|--|
|      | МСН   |                  | R2     | R3 | Pt. Total | Place |  |
| 1    | Texas   | 3                |        | 3  | 6         | 1st   |  |
| 2    | Florida   |                  | 3      | 0  | 3         | 2nd   |  |
| 3    | Cincinnati  | 0                | 0      |    | 0         | 3rd   |  |
|      |   |                  |        |    |           | Score |  |
| мсн1 | Texas vs Cincinnat                                    | ti<br>45am • Fie | ld #9  |    | 1         | 0     |  |
| мсн2 | MCH2 Cincinnati vs Florida<br>Thu • 3:00pm • Field #3 |                  |        |    |           | 3     |  |
| мснз | · · · · · · · · · · · · · · · · · · ·                 |                  |        |    |           | 1     |  |



## **WOMEN'S CHAMPIONSHIP**

| MCA  |  |            | Points |    | Pool      |       |  |
|--|--|------------|--------|----|-----------|-------|--|
|  | WCA  | R1         | R2     | R3 | Pt. Total | Place |  |
| 1  | UCSB   | 3          |        | 3  | 6         | 1st   |  |
| 2  | Virginia   |            | 0      | 0  | 0         | 3rd   |  |
| 3  | Ohio State   | 0          | 3      |    | 3         | 2nd   |  |
|  |  |            |        |    | Score     |       |  |
| WCA1   | WCA1 UCSB vs Ohio State<br>Thu • 8:00am • Field #4 |            |        |    |           | 0     |  |
| <sup>wca2</sup> Ohio State vs Virginia<br>Thu • 1:15pm • Field #10 |  |            |        |    | 1         | 0     |  |
| WCA3   | Virginia vs UCSB<br>Thu • 6:                       | 30pm • Fie | ld #5  |    | 0         | 1     |  |

|  | wcc   |       | Points |    | Pool      |       |
|--|---|-------|--------|----|-----------|-------|
|  |   |       | R2     | R3 | Pt. Total | Place |
| 1  | Colorado  | 3     |        | 3  | 6         | 1st   |
| 2  | Gonzaga   |       | 3      | 0  | 3         | 2nd   |
| 3  | Northeastern                                      | 0     | 0      |    | 0         | 3rd   |
|  |   | Score |        |    |           |       |
| WCC1   | Colorado vs Northeastern Thu • 8:00am • Field #10 |       |        |    |           | 1     |
| Northeastern vs Gonzaga Thu • 1:15pm • Field #4      |   |       |        |    | 0         | 3     |
| wcc3 Gonzaga vs Colorado<br>Thu • 6:30pm • Field #11 |   |       |        | 1  | 3         |       |

| WCE  |  | Points |    |    |           | Pool  |  |
|------|--|--------|----|----|-----------|-------|--|
|      | WLE  | R1     | R2 | R3 | Pt. Total | Place |  |
| 1    | North Carolina                                   | 0      |    | 3  | 3         | 2nd   |  |
| 2    | WashU  |        | 0  | 0  | 0         | 3rd   |  |
| 3    | Cal  | 3      | 3  |    | 6         | 1st   |  |
|      |  |        |    |    | Score     |       |  |
| WCE1 | North Carolina vs Cal<br>Thu • 9:45am • Field #4 |        |    |    |           | 1     |  |
| WCE2 | wce2 Cal vs WashU<br>Thu • 3:00pm • Field #10    |        |    |    |           | 2     |  |
| WCE3 | WashU vs North Carolina Thu • 8:15pm • Field #5  |        |    |    | 0         | 2     |  |

| WCC   |  | Points |    |    |           | Pool  |  |  |
|---|--|--------|----|----|-----------|-------|--|--|
|   | WCG  | R1     | R2 | R3 | Pt. Total | Place |  |  |
| 1   | Colorado State                                     | 1      |    | 3  | 4         | 1st   |  |  |
| 2   | Clemson  |        | 3  | 0  | 3         | 2nd   |  |  |
| 3   | Kansas   | 1      | 0  |    | 1         | 3rd   |  |  |
|   |  |        |    |    |           | Score |  |  |
| WCG1  | Colorado State vs I<br>Thu • 9:4                   | 0      | 0  |    |           |       |  |  |
| WCG2 Kansas vs Clemson<br>Thu • 3:00pm • Field #4 |  |        |    |    | 0         | 1     |  |  |
| WCG3  | Clemson vs Colorado State Thu • 8:15pm • Field #11 |        |    |    |           | 2     |  |  |

|      | WCD  |            | Points |    |           | Pool  |  |  |
|------|--|------------|--------|----|-----------|-------|--|--|
|      | WCB  | R1         | R2     | R3 | Pt. Total | Place |  |  |
| 1    | Illinois                                     | 3          |        | 3  | 6         | 1st   |  |  |
| 2    | Fordham                                      |            | 1      | 0  | 1         | 2nd   |  |  |
| 3    | NC State                                     | 0          | 1      |    | 1         | 3rd   |  |  |
|      |  |            |        |    |           | Score |  |  |
| WCB1 | Illinois vs NC State<br>Thu • 8:0            | 00am • Fie | ld #5  |    | 3         | 0     |  |  |
| WCB2 | NC State vs Fordham Thu • 1:15pm • Field #11 |            |        |    |           | 1     |  |  |
| WCB3 | Fordham vs Illinois Thu • 6:30pm • Field #4  |            |        |    | 0         | 2     |  |  |

|      | WCD  |       | Points |    |           | Pool  |
|------|--|-------|--------|----|-----------|-------|
|      | WCD  | R1    | R2     | R3 | Pt. Total | Place |
| 1    | Texas  | 1     |        | 3  | 4         | 1st   |
| 2    | TCNJ   |       | 0      | 0  | 0         | 3rd   |
| 3    | Michigan State                                   | 1     | 3      |    | 4         | 2nd   |
|      |  | Score |        |    |           |       |
| WCD1 | Texas vs Michigan State Thu • 8:00am • Field #11 |       |        |    |           | 0     |
| WCD2 | Michigan State vs TCNJ Thu • 1:15pm • Field #5   |       |        | 3  | 1         |       |
| WCD3 | TCNJ vs Texas Thu • 6:30pm • Field #10           |       |        |    | 0         | 3     |

|      |   |       |    |    |           | l P001 I |
|------|---|-------|----|----|-----------|----------|
|      | WCF   | R1    | R2 | R3 | Pt. Total | Place    |
| 1    | Michigan  | 3     |    | 1  | 4         | 1st      |
| 2    | UConn   |       | 3  | 1  | 4         | 2nd      |
| 3    | Texas A & M   | 0     | 0  |    | 0         | 3rd      |
|      |   | Score |    |    |           |          |
| WCF1 | Michigan vs Texas<br>Thu • 9:                         | 3     | 0  |    |           |          |
| WCF2 | WCF2 Texas A & M vs UConn<br>Thu • 3:00pm • Field #11 |       |    |    |           | 1        |
| WCF3 | WCF3 UConn vs Michigan<br>Thu • 8:15pm • Field #4     |       |    |    |           | 1        |

| Land C. John Tiola "4"  |   |                              |        |    |           |       |
|---|---|------------------------------|--------|----|-----------|-------|
|   | Well  |                              | Points |    |           | Pool  |
|   | WCH   | R1                           | R2     | R3 | Pt. Total | Place |
| 1   | UC Davis  | 3                            |        | 3  | 6         | 1st   |
| 2   | Wisconsin                                       |                              | 3      | 0  | 3         | 2nd   |
| 3   | Iowa State                                      | 0                            | 0      |    | 0         | 3rd   |
|   |   | Score                        |        |    |           |       |
| WCH1  | UC Davis vs Iowa S<br>Thu • 9:4                 | S <b>tate</b><br>45am • Fiel | d #11  |    | 6         | 0     |
| WCH2  | Iowa State vs Wisconsin Thu • 3:00pm • Field #5 |                              |        |    |           | 4     |
| <sup>wcнз</sup> Wisconsin vs UC Davis<br>Thu • 8:15pm • Field #10 |   |                              |        |    | 1         | 2     |



# **MEN'S OPEN**

|   | MOA   |                          | Points |    |           | Pool  |
|---|---|--------------------------|--------|----|-----------|-------|
|   | MOA   | R1                       | R2     | R3 | Pt. Total | Place |
| 1   | Miami (FL)                                      | 3                        | 3      | 3  | 9         | 1st   |
| 2   | Missouri  | 3                        | 3      | 0  | 6         | 2nd   |
| 3   | CSU Fullerton                                   | 0                        | 0      | 3  | 3         | 3rd   |
| 4   | Minnesota State                                 | 0                        | 0      | 0  | 0         | 4th   |
|   |   |                          |        |    | Score     |       |
| Moai Miami (FL) vs Minnesota State THU • 8:00AM • FIFLD #13 |   |                          |        |    | 6         | 0     |
| MOA2  | 0.00  |                          |        |    |           | 0     |
| MOA3  |   |                          |        |    |           |       |
| 1.107.10  | CSU Fullerton vs 1                              | MIAMI (F.<br>10PM • FIEL | •      |    | 1         | 2     |
| MOA4  | 0.00111 1.12220                                 |                          |        |    |           | 3     |
| MOA5  | Miami (FL) vs Missouri FRI • 8:00AM • FIELD #10 |                          |        |    |           | 1     |
| MOA6  | CSU Fullerton vs I<br>FRI • 8:0                 | Minneso:<br>0AM • FIEL   |        |    | 5         | 0     |

|      | MOC  |                         | Points |    |           | Pool  |
|------|--|-------------------------|--------|----|-----------|-------|
|      | МОС  | R1                      | R2     | R3 | Pt. Total | Place |
| 1    | San Diego State  | 3                       | 3      | 3  | 9         | 1st   |
| 2    | LSU  | 3                       | 0      | 0  | 3         | 4th   |
| 3    | Villanova  | 0                       | 0      | 3  | 3         | 2nd   |
| 4    | Georgia College  | 0                       | 3      | 0  | 3         | 3rd   |
|      |  |                         |        |    | Score     |       |
| MOC1 | San Diego State vs Georgia College THU • 8:00AM • FIELD #6 |                         |        |    |           | 0     |
| MOC2 | MOC2 LSU vs Villanova THU • 8:00AM • FIELD #7              |                         |        |    | 1         | 0     |
| MOC3 | Villanova vs San<br>THU • 3:0                              | Diego Sto<br>OPM • FIEL |        |    | 1         | 2     |
| MOC4 | Georgia College vs LSU  THU • 3:00PM • FIELD #14           |                         |        |    | 2         | 0     |
| MOC5 | San Diego State vs LSU FRI • 8:00AM • FIELD #15            |                         |        | 2  | 0         |       |
| МОС6 | Villanova vs Geor<br>FRI • 8:0                             | gia Colle<br>OAM•FIEL   |        |    | 2         | 1     |

| MOF  |  |                                     |       |    | Pool      |       |
|--|--|-------------------------------------|-------|----|-----------|-------|
|  | MOE  | R1                                  | R2    | R3 | Pt. Total | Place |
| 1  | James Madison                                      | 3                                   | 3     | 3  | 9         | 1st   |
| 2  | UConn  | 3                                   | 3     | 0  | 6         | 2nd   |
| 3  | Colorado College                                   | 0                                   | 0     | 0  | 0         | 4th   |
| 4  | Butler   | 0                                   | 0     | 3  | 3         | 3rd   |
|  |  |                                     |       |    | Sco       | ore   |
| MOE1   | James Madison vs                                   | 7                                   | 0     |    |           |       |
| MOE2   | UConn vs Colorad                                   | 9                                   | 0     |    |           |       |
| M0E3   | Colorado College N<br>THU • 4:4                    | /s <mark>Jame</mark> s<br>15PM•FIEI |       | n  | 0         | 7     |
| MOE4   | Butler vs UConn<br>THU • 4:4                       | 45PM • FIEI                         | LD #7 |    | 0         | 5     |
| MOES James Madison vs UConn<br>FRI • 8:00AM • FIELD #4 |  |                                     |       |    | 2         | 0     |
| MOE6   | Colorado College vs Butler FRI • 8:00AM • FIELD #5 |                                     |       |    | 1         | 3     |
|  |  |                                     |       |    |           |       |

|   | MOD  | Points  |    |    |           | Pool  |
|---|--|---------|----|----|-----------|-------|
|   | МОВ  | R1      | R2 | R3 | Pt. Total | Place |
| 1   | Illinois "Blue"  | 3       | 3  | 3  | 9         | 1st   |
| 2   | Cornell  | 3       | 3  | 0  | 6         | 2nd   |
| 3   | Northern Iowa  | 0       | 0  | 3  | 3         | 3rd   |
| 4   | Houston CC   | 0       | 0  | 0  | 0         | 4th   |
|   |  |         |    |    | Score     |       |
| MOB1 Illinois "Blue" vs Houston CC THU • 8:00AM • FIFLD #15 |  |         |    |    | 2         | 0     |
| MOB2  | 0.007  |         |    |    | 5         | 2     |
| мовз  | 0.001 1.12220  |         |    |    |           | 3     |
| MOB4  | 0.00   |         |    |    |           | 2     |
| MOB5  | MOBS Illinois "Blue" vs Cornell FRI • 8:00AM • FIELD #13 |         |    |    | 1         | 0     |
| MOB6  | Northern Iowa vs<br>FRI • 8:0                            | Houstor |    |    | 2         | 0     |

|      | MOD                                  |                          | Points  |    |           | Pool  |
|------|--------------------------------------|--------------------------|---------|----|-----------|-------|
|      | MOD                                  | R1                       | R2      | R3 | Pt. Total | Place |
| 1    | Minnesota                            | 3                        | 3       | 3  | 9         | 1st   |
| 2    | Kansas                               | 0                        | 3       | 0  | 3         | 3rd   |
| 3    | Utah Valley                          | 3                        | 0       | 3  | 6         | 2nd   |
| 4    | High Point                           | 0                        | 0       | 0  | 0         | 4th   |
|      |                                      |                          |         |    | Sco       | ore   |
| MOD1 | <sup>n</sup> Minnesota vs High Point |                          |         |    | 9         | 4     |
|      | THU • 9:45AM • FIELD #13             |                          |         |    | 9         | 1     |
| MOD2 | Kansas vs Utah V                     | n                        | _       |    |           |       |
|      | THU • 9:45AM • FIFLD #14             |                          |         |    |           | 2     |
| MOD3 | Utah Valley vs Mi                    | nnesota                  |         |    |           |       |
|      | •                                    | ITITOSOLU<br>ISPM • FIFI | D #1E   |    | 0         | 3     |
| мор4 |                                      |                          | כו # ט. |    |           |       |
|      | High Point vs Kan                    |                          |         |    | 0         | 2     |
| MOD5 |                                      | I5PM • FIEL              | .D #16  |    |           |       |
| мииз | Minnesota vs Kar                     | ารตร                     |         |    | 2         | 1     |
|      | FRI • 8:0                            | 00AM • FIEL              | .D #6   |    | _         | ,     |
| MOD6 | Utah Valley vs High                  | gh Point                 |         |    | 14        | 3     |
|      | FRI • 8:0                            | OAM • FIEL               | .D #7   |    | 14        | 3     |

|      | MOE   |  | Points |    |           | Pool  |
|------|---|--|--------|----|-----------|-------|
|      | MOF   | R1                                     | R2     | R3 | Pt. Total | Place |
| 1    | UCLA  | 3                                      | 3      | 3  | 9         | 1st   |
| 2    | Iowa State                                      | 3                                      | 3      | 0  | 6         | 2nd   |
| 3    | Xavier  | 0                                      | 0      | 3  | 3         | 3rd   |
| 4    | Carnegie Mellon                                 | 0                                      | 0      | 0  | 0         | 4th   |
|      |   |  |        |    | Score     |       |
| M0F1 | UCLA vs Carnegie                                | 5                                      | 0      |    |           |       |
| M0F2 | lowa State vs Xavier THU • 9:45AM • FIELD #7    |  |        |    |           | 0     |
| MOF3 | Xavier vs UCLA<br>THU • 4:4                     | I5PM • FIEL                            | .D #13 |    | 0         | 4     |
| MOF4 | Carnegie Mellon vs Iowa State                   |  |        |    |           | 2     |
| MOF5 | MOFS UCLA VS IOWA State FRI • 8:00AM • FIELD #8 |  |        |    | 2         | 0     |
| MOF6 | Xavier vs Carnege<br>FRI • 8:0                  | ie <mark>Mello</mark> n<br>IOAM • FIEL |        |    | 3         | 1     |



# **WOMEN'S OPEN**

| WOA    |  | Points                   |        |    |           | Pool  |
|--------|--|--------------------------|--------|----|-----------|-------|
|        | WOA  | R1                       | R2     | R3 | Pt. Total | Place |
| 1      | Oregon                                     | 3                        | 3      | 3  | 9         | 1st   |
| 2      | Iowa                                       | 0                        | 3      | 0  | 3         | 3rd   |
| 3      | Vermont                                    | 3                        | 0      | 3  | 6         | 2nd   |
| 4      | Missouri State                             | 0                        | 0      | 0  | 0         | 4th   |
|        |  |                          |        |    | Sco       | ore   |
| WOA1   | Oregon vs Missou                           | 6                        | 1      |    |           |       |
| WOA2   | iowa vs vermont                            |                          |        |    |           | 1     |
| W0A3   |  | BOAM • FIEI              | LD #14 |    |           |       |
| 110/13 | Vermont vs Orego<br>THU • 6:3              | ON<br>OPM • FIEL         | .D #15 |    | 0         | 2     |
| WOA4   |  |                          |        |    |           | 2     |
| W0A5   | Oregon vs Iowa<br>FRI • 10:00AM • FIELD #6 |                          |        |    |           | 1     |
| WOA6   | Vermont vs Misso<br>FRI • 10:0             | ouri State<br>OOAM • FIE |        |    | 3         | 0     |

|      | Woc  |                          | Points |    |           | Pool  |
|------|--|--------------------------|--------|----|-----------|-------|
|      | WOC  | R1                       | R2     | R3 | Pt. Total | Place |
| 1    | Virginia Tech  | 3                        | 3      | 0  | 6         | 2nd   |
| 2    | Cincinnati   | 3                        | 3      | 3  | 9         | 1st   |
| 3    | Texas Tech   | 0                        | 0      | 0  | 0         | 4th   |
| 4    | Towson   | 0                        | 0      | 3  | 3         | 3rd   |
|      |  |                          |        |    | Score     |       |
| WOC1 | Virginia Tech vs 1   | 3                        | 0      |    |           |       |
| WOC2 |  |                          |        |    | 6         | 0     |
| WOC3 | Texas Tech vs Vir  | ginia Ted<br>BOPM • FIEL |        |    | 0         | 4     |
| WOC4 |  |                          |        |    |           | 4     |
| WOC5 | WOCS Virginia Tech vs Cincinnati FRI • 10:00AM • FIELD #15 |                          |        |    | 1         | 2     |
| WOC6 | Texas Tech vs Tov<br>FRI • 10:0                            | WSON<br>10AM • FIEL      | .D #16 |    | 1         | 2     |

| WOE  |  | Points |    |    |           | Pool  |
|------|--|--------|----|----|-----------|-------|
|      |  | R1     | R2 | R3 | Pt. Total | Place |
| 1    | San Diego State  | 3      | 3  | 3  | 9         | 1st   |
| 2    | Mines  | 1      | 0  | 0  | 1         | 3rd   |
| 3    | Maryland   | 1      | 0  | 0  | 1         | 4th   |
| 4    | Georgia Tech   | 0      | 3  | 3  | 6         | 2nd   |
|      |  |        |    |    | Score     |       |
| W0E1 | San Diego State vs Georgia Tech  |        |    |    |           | 0     |
| W0E2 | Mines vs Maryland  |        |    |    |           | 0     |
| W0E3 | THU • 1:15PM • FIELD #16  Maryland vs San Diego State  THU • 8:15PM • FIELD #6 |        |    |    | 0         | 2     |
| W0E4 | Georgia Tech vs Mines THU • 8:15PM • FIELD #7                                  |        |    |    | 2         | 1     |
| W0E5 | San Diego State vs Mines FRI • 12:00PM • FIELD #13                             |        |    |    | 2         | 0     |
| W0E6 | Maryland vs Georgia Tech<br>FRI • 12:00PM • FIELD #14                          |        |    |    | 0         | 1     |


| WOB  |  | Points |    |    |           | Pool  |  |
|------|--|--------|----|----|-----------|-------|--|
|      |  | R1     | R2 | R3 | Pt. Total | Place |  |
| 1    | Penn State   | 3      | 3  | 0  | 6         | 2nd   |  |
| 2    | UCLA   | 3      | 3  | 3  | 9         | 1st   |  |
| 3    | Purdue   | 0      | 0  | 1  | 1         | 4th   |  |
| 4    | Minnesota  | 0      | 0  | 1  | 1         | 3rd   |  |
|      |  |        |    |    |           | Score |  |
| W0B1 | WOB1 Penn State vs Minnesota THU•11:30AM•FIFLD #15 |        |    |    | 1         | 0     |  |
| W0B2 |  |        |    |    |           | 0     |  |
| WOB3 | Purdue vs Penn State THU • 6:30PM • FIELD #6       |        |    |    | 0         | 1     |  |
| W0B4 | Minnesota vs UCLA THU • 6:30PM • FIELD #7          |        |    |    | 1         | 2     |  |
| WOB5 | Penn State vs UCLA<br>FRI • 10:00AM • FIELD #13    |        |    |    | 2         | 3     |  |
| WOB6 | Purdue vs Minnesota<br>FRI • 10:00AM • FIELD #14   |        |    |    | 0         | 0     |  |

| WOD                                |                              | Points |    |    |           | Pool  |
|------------------------------------|------------------------------|--------|----|----|-----------|-------|
|                                    |                              | R1     | R2 | R3 | Pt. Total | Place |
| 1                                  | James Madison                | 3      | 3  | 0  | 6         | 2nd   |
| 2                                  | Grand Valley                 | 3      | 3  | 3  | 9         | 1st   |
| 3                                  | Missouri                     | 0      | 0  | 3  | 3         | 3rd   |
| 4                                  | Denver                       | 0      | 0  | 0  | 0         | 4th   |
|                                    |                              |        |    |    | Score     |       |
| WOD1                               | WOD1 James Madison vs Denver |        |    |    |           |       |
|                                    | THU • 1:15PM • FIELD #13     |        |    |    |           | 0     |
| W0D2                               | Grand Valley vs Missouri     |        |    |    | _         | _     |
|                                    | THU • 1:15PM • FIELD #14     |        |    |    | 3         | 0     |
| WOD3                               | Missouri vs James            |        |    |    |           |       |
|                                    | THU • 8:15PM • FIFLD #15     |        |    |    | 0         | 6     |
| WOD4                               |                              |        |    |    |           |       |
|                                    | Denver vs Grana valley       |        |    |    |           | 2     |
|                                    | THU • 8:15PM • FIELD #16     |        |    |    |           |       |
| woos James Madison vs Grand Valley |                              |        | 0  | 1  |           |       |
|                                    | FRI • 12:00PM • FIELD #6     |        |    |    |           | ,     |
| WOD6                               | wode Missouri vs Denver      |        |    |    | 3         |       |
| FRI • 12:00PM • FIELD #7           |                              |        |    | 3  | 0         |       |

| WOF  |                           | Points |    |       |           | Pool  |
|------|---------------------------|--------|----|-------|-----------|-------|
|      |                           | R1     | R2 | R3    | Pt. Total | Place |
| 1    | USC                       | 3      | 3  | 1     | 7         | 2nd   |
| 2    | Boston College            | 3      | 3  | 1     | 7         | 1st   |
| 3    | UCCS                      | 0      | 0  | 1     | 1         | 3rd   |
| 4    | Kennesaw State            | 0      | 0  | 1     | 1         | 4th   |
|      |                           |        |    | Score |           |       |
| W0F1 | USC vs Kennesaw           | 7      | 0  |       |           |       |
|      | THU • 1:1                 |        | U  |       |           |       |
| W0F2 | Boston College vs         | 5      | 0  |       |           |       |
|      | THU • 1:15PM • FIELD #7   |        |    |       |           | U     |
| W0F3 | UCCS vs USC               | n      | 3  |       |           |       |
|      | THU • 8:15PM • FIELD #13  |        |    |       | U         | 3     |
| W0F4 | Kennesaw State v          |        | 4  |       |           |       |
|      | THU • 8:1                 | 0      | 4  |       |           |       |
| W0F5 | USC vs Boston College     |        |    |       | _         | ,     |
|      | FRI • 12:00PM • FIELD #15 |        |    |       | 1         | 1     |
| W0F6 | UCCS vs Kennesaw State    |        |    |       |           |       |
|      | FRI • 12:00PM • FIELD #16 |        |    |       | 0         | 0     |
|      | FRI • 12:00PM • FIELD #16 |        |    |       | U         | U     |




## **MEN'S CHAMPIONSHIP BRACKET**



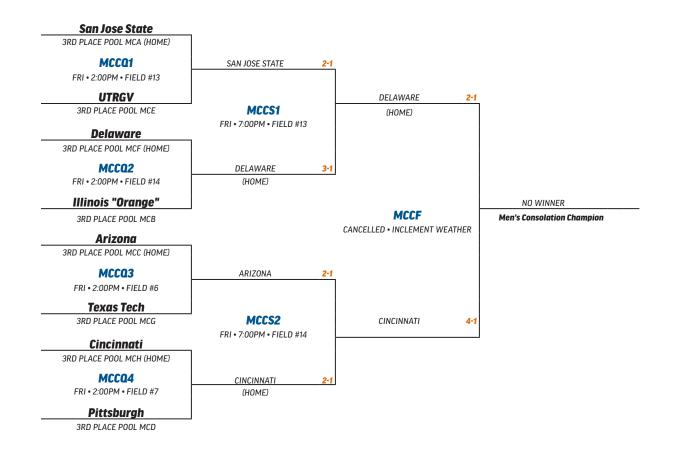


## **WOMEN'S CHAMPIONSHIP BRACKET**



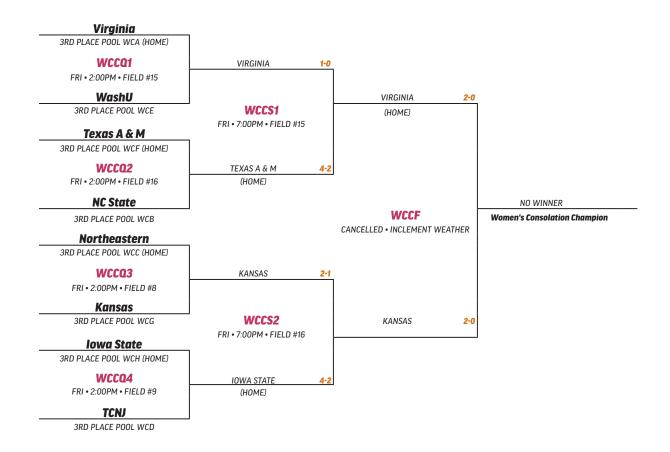


# MEN'S CHAMPIONSHIP CONSOLATION BRACKET



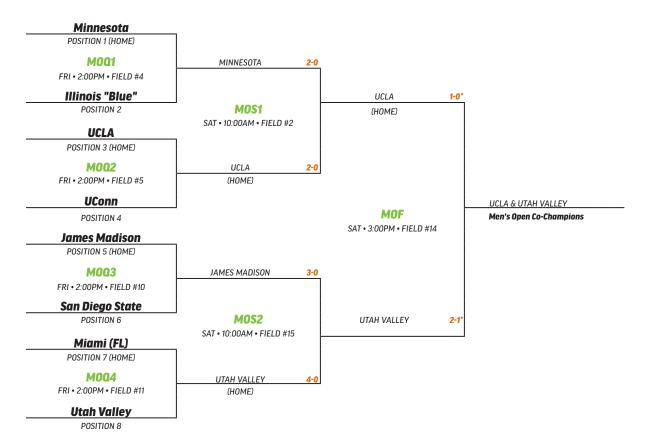


# WOMEN'S CHAMPIONSHIP CONSOLATION BRACKET





## **MEN'S OPEN BRACKET**



## **WOMEN'S OPEN BRACKET**





### **MEN'S CHAMPIONSHIP**



**University of Florida** Men's National Champion



**University of North Carolina** Men's National Finalist

#### **MEN'S CHAMPIONSHIP**

#25 Daniel Branch, Ohio State

#24 Myles Brown, Virginia Tech

#22 Louis Bucher, Virginia Tech

#11 Zachary Durham, North Carolina

#10 Tyler Fewin, North Carolina

#6 Adam Hirsch, Ohio State

#17 Brendan Holly, North Carolina

#9 Stephen Mack, Florida

#50 Luis Perez, Florida

#20 Oscar Skjaerpe, Florida

#### **MVP**

#18 Tyler Garrison, Florida

#### **ALL TOURNAMENT GOALKEEPER**

#28 Jonathan Finucane, Florida

#### **MEN'S TEAM SPORTSMANSHIP**

University of Michigan



## **WOMEN'S CHAMPIONSHIP**



**Ohio State**Women's National Champion



**University of California Davis** Women's National Finalist

#### **WOMEN'S CHAMPIONSHIP**

**#12 Anna Boylan,** Colorado

#12 Katie Calvert, Ohio State

#16 Julie Culler, Illinois

**#8 Devon Duch,** Ohio State

#1 Amanda Rock, Clemson

#11 Emily Russell, Ohio State

#25 Jessica Shifer, Clemson

#14 Cayla Stillman, UC Davis

#23 Meagan Vicens, Illinois

#### CO-MVP

#9 Amy King, Ohio State

**#13 Maria Mercedes Volmar,** UC Davis

#### **WOMEN'S TEAM SPORTSMANSHIP**

Colorado State University



## **MEN'S OPEN**



**UCLA** Men's Open Co-Champion



**Utah Valley** Men's Open Co-Champion

#### **MEN'S OPEN**

**#12 Nicolas Ducceschi**, James Madison

#25 Joseph Harris, Minnesota

#10 Michel Levine, Minnesota

#16 Nathan Logan, UCLA

#2 Jake McRae, Utah Valley

#8 Robert O'neill, James Madison

**#19 Sam Perez,** Utah Valley

#12 Daniel Perkins, James Madison

#10 Anthony Salvadori, UCLA

#28 Peter Stoltenberg, Minnesota

#### MVP

#11 Chris Reyes, Utah Valley

#### **ALL TOURNAMENT GOALKEEPER**

Derek Bessier, UCLA



## **WOMEN'S OPEN**



**San Diego State University** Women's Open Champion



**University of Southern California** Women's Open Finalist

#### **WOMEN'S OPEN**

**#6 Renee Bodart, USC** 

#16 Ally Boots, San Diego State

#15 Lauren Holland, UCLA

**#1 Alyssa Kaufman,** USC

#15 Megan Reilly, USC

# Gabrielle Root, San Diego State

#3 Makenna Rubinstein, San Diego State

#13 Alexandria Shood, Cincinnati

#22 Gabrielle Traylor, Oregon

#2 Katherine Yates, James Madison

#### **MVP**

**#4 Ellen Smolarski,** San Diego State

#### **ALL TOURNAMENT GOALKEEPER**

#27 Rubi Mena, San Diego State



#### 2018 NIRSA NATIONAL SOCCER CHAMPIONSHIPS

### THANKS TO ...

#### Thanks to the supporters of the 2018 NIRSA National Soccer Championships!









**team**connection

#### **EVENT MANAGEMENT & ACKNOWLEDGMENTS**

**TOURNAMENT STAFF** 

TOURNAMENT DIRECTOR

Valerie McCutchan NIRSA HEADQUARTERS

ASSISTANT TOURNAMENT DIRECTOR

Nicole Jackson NIRSA HEADQUARTERS

**CO-DIRECTOR OF COMPETITION** 

**Danny Feitel** 

UNIVERSITY OF CALIFORNIA MERCED

**CO-DIRECTOR OF COMPETITION** 

**Chris McAlpine** 

THE UNIVERSITY OF TEXAS AT DALLAS

**DIRECTOR OF OPERATIONS** 

Kristi Levanduski

INNOSOFT FUSION

ASSISTANT DIRECTOR OF OPERATIONS

**Phil Carter** 

ARIZONA STATE UNIVERSITY

DIRECTOR OF OFFICIALS

Erik Jaeke

UNIVERSITY OF WISCONSIN-MADISON

OFFICIALS' ASSIGNOR

**Kevin Maurer** 

WINSTON-SALEM STATE UNIVERSITY

**NIRSA TOURNAMENT STAFF** 

**Cvbbi Barton** 

UNIVERSITY OF MICHIGAN

Michael Binger

FLORIDA ATLANTIC UNIVERSITY

**Vinnie Daino** 

PITTSBURG STATE UNIVERSITY

**Chad Ellsworth** 

TEXAS TECH UNIVERSITY

Scott Flickinger

CORNELL UNIVERSITY

**Turner Goa** KENT STATE UNIVERSITY

Sean Graninger

UNIVERSITY OF OREGON

Laurel Hanna UNIVERSITY OF MICHIGAN

**Jasmine Holmes** 

CORNELL LINIVERSITY

**Alex Horn** 

LOYOLA UNIVERSITY CHICAGO

**Rachel Horras** 

WASHINGTON STATE UNIVERSITY

Jon Janis

UNIVERSITY OF HOUSTON

Jonathan Johnston

TEXAS A&M UNIVERSITY-COMMERCE

UNIVERSITY OF FLORIDA

**Bailey Kenney** 

UNIVERSITY OF MISSISSIPPI

Chad McKenzie CITY OF ROUND ROCK

Maxwell Miller

SWARTHMORE COLLEGE

Sabina Miller GEORGE MASON UNIVERSITY

**Brittney Mueller** 

**LINIVERSITY OF KENTLICKY** 

**Emily Patterson** ARIZONA STATE UNIVERSITY Adam Richman UNIVERSITY OF ALABAMA

**Mario Rios** 

TEXAS STATE UNIVERSITY - SAN MARCOS

**Hannah Roberts** 

**EAST CAROLINA UNIVERSITY** 

**Nick Singer** 

UNIVERSITY OF ILLINOIS

**Laura Thomas** UNIVERSITY OF ALABAMA

Alec Triggiano

UNIVERSITY OF FLORIDA

**Rvan Tubbs** 

LIFE UNIVERSITY

Merrissa Vault GEORGE MASON UNIVERSITY

Laura Whiteley

LINIVERSITY OF PACIFIC

**Chad Zimmerman** 

THE UNIVERSITY OF TEXAS AT AUSTIN

