

# Tournament Results







Indiana University

#### Women's Championship Division National Champions

University of California—Santa Barbara



University of California—Berkeley

Women's Open Division National Champions

UCLA







Ryan Shaw Daniel Pourbaba **Daniel Bertrams** Gregoy Swank Nick Ewing Pete Davey Parker Hendrix Zac Henson **Reid Bergstrom** John Rosenberger

## **2008 NCCS National Soccer Championships Men's Championship Division All Tournament Team**

USC USC Ohio State University Ohio State University Colorado State University Colorado State University Colorado State University Indiana University Indiana University Indiana University

### **Outstanding Goalkeeper**

Stephen Smith

Indiana University

**MVP** 

Samuel Delisio

Indiana University



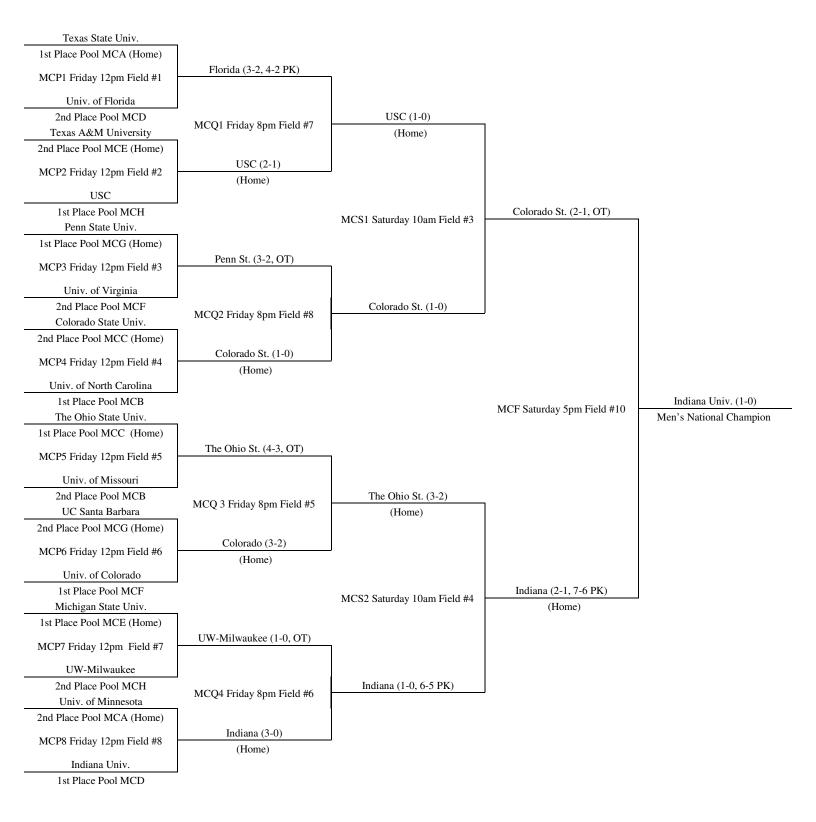
# 2008 NCCS National Soccer Championships Men's Championship Division First team listed for games is home team and wears light jerseys

	Poi	nts			Poi	nts	
Pool MCA	R1	R2	Pt. Total	Pool MCB	R1	R2	Pt. Total
1. Arizona	0	0	0	1. North Carolina	1	3	4
2. Texas State	3	3	6	2. UCLA	1	0	1
3. Minnesota	3	0	3	3. Missouri	1	1	2
			Score				Score
1. Arizona-H vs. Minnesota Thur., 8am, Field #1		1	3	1. UNC-H vs. Missouri		1	1
2. Minnesota-H vs. Texas State		0	2	Thur., 8am, Field #2 2. Missouri-H vs. UCLA		2	2
Thur., 2pm, Field #1 3. Texas State-H vs. Arizona		2	1	Thur., 2pm, Field #2 3. UCLA-H vs. UNC		1	4
Thur., 8pm, Field #1			1	Thur., 8pm, Field #2		1	
Pool MCC		ints		<b>Pool MCD</b>	Poi		D
	R1	R2	Pt. Total		R1	R2	Pt. Total
1. Ohio State (1st)	1	3	4	1. Florida	1	1	2
2. Oregon (3rd)	0	0	0	2. Indiana	3	1	4
3. Colorado State (2nd)	1	3	4	3. Johns Hopkins	1	0	1
			Score				Score
1. Ohio StH vs. Colorado St. Thur., 8am, Field #3		0	0	1. Florida-H vs. Johns Hopkins Thur., 8am, Field #4		1	1
2. Colorado StH vs. Oregon Thur., 2pm, Field #3		2	1	2. Johns Hopkins-H vs. Indiana Thur., 2pm, Field #4		0	2
3. Oregon-H vs. Ohio St.		2	4	3. Indiana-H vs. Florida		1	1
Thur., 8pm, Field #3	Po	ints		Thur., 8pm, Field #4	Poi	nts	
Pool MCE	R1	R2	Pt. Total	Pool MCF	R1	R2	Pt. Total
1. Michigan State (1st)	3	3	6	1. Colorado	3	1	4
2. UPENN (3rd)	1	0	1	2. Virginia	1	1	2
3. Texas A&M (2nd)	0	1	1	3. Wisconsin—Eau Claire	0	1	1
			Score				Score
1. Michigan StH vs. Texas A& Thur., 8am, Field #5	M	2	1	1. Colorado-H vs. UW—EC Thur., 8am, Field #6		5	0
2. Texas A&M-H vs. UPENN Thur., 2pm, Field #5		0	0	2. UW -EC-H vs. Virginia Thur., 2pm, Field #6		2	2
3. UPENN-H vs. Michigan St.		0	5	3. Virginia-H vs. Colorado		1	1
Thur., 8pm, Field #5	Do	ints		Thur., 8pm, Field #6	Poi	nto	
Pool MCG	R1	R2	Pt. Total	Pool MCH	R1	R2	Pt. Total
1. UCSB (2nd)	3	1	4	1. UW Milwaukee	0	3	3
2. Penn State (1st)	3	1	4	2. North Dakota St.	0	0	0
3. Baylor (3rd)	0	0	0	3. USC	3	3	6
	L						
1. UCSB-H vs. Baylor			Score	1. UW Milwaukee-H vs. USC			Score
			~				-
Thur., 8am, Field #7 2 Baylor-H vs. Penn State		1	0	Thur., 8am, Field #8		1	3
Thur., 8am, Field #7 2. Baylor-H vs. Penn State Thur., 2pm, Field #7 3. Penn State-H vs. UCSB		1 3 0	0 4 0			1 1 2	3 0 0



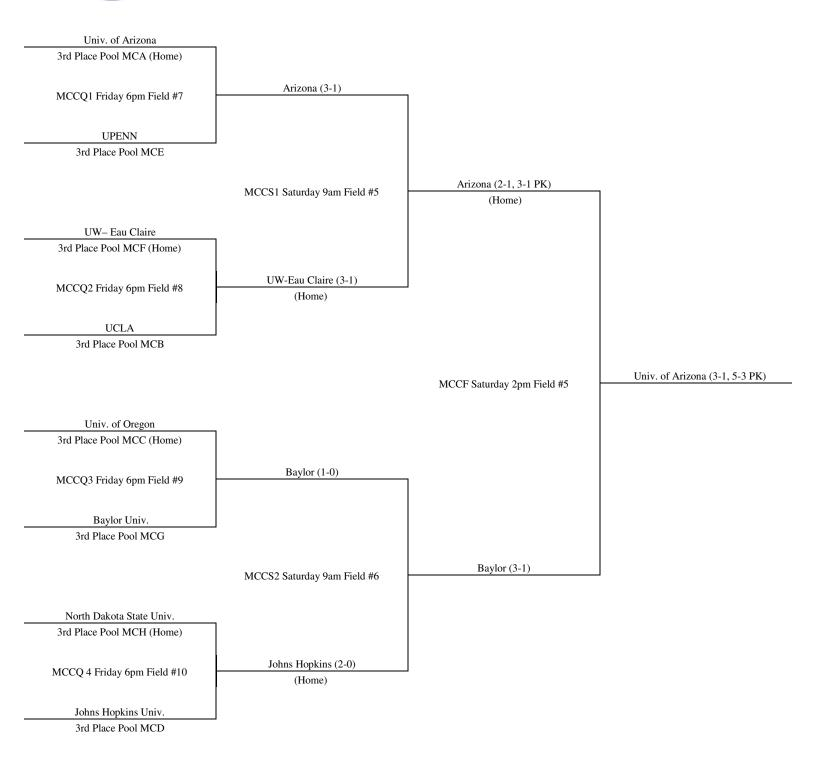
**2008 NCCS National Soccer Championships** 

## Home team wears light jerseys Championship Flight Men's Championship Division Top 16





# 2008 NCCS National Soccer Championships Home team wears light jerseys Men's Championship Division Consolation Bracket





# 2008 NCCS National Soccer Championships Women's Championship Division All Tournament Team

Tannia Hernandez	U
Jordan McAdroy	M
Cassidy Runyan	S
Kathleen Byrnes	P
Brittany Willock	А
Laura Capparilli	U
Kelly McCoy	P
Jessica Dause	D
Katy Allen	U
Monica Garcia	А

UCSB Michigan SDSU Penn State Arizona UCSB Penn State Dayton UCSB Arizona

## **Outstanding Goalkeeper**

Katherine Serdio

UCSB

	MVP
Allie Brown	UCSB



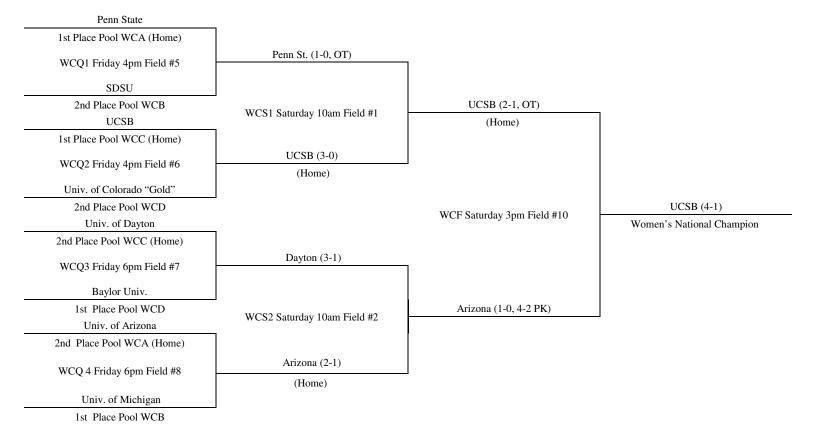
# 2008 NCCS National Soccer Championships Women's Championship Division First team listed for games is home team and wears light jerseys

IATIONAL CAMPUS CHAMPIONSHIP SERIES		First							
Pool WCA		Points			Pool WCB		Points		
	R1	R2	R3	Pt. Total		R1	R2	R3	Pt. Total
1. Michigan State (3rd)	0	3	1	4	1. SDSU	3	0	3	6
2. Colorado State "Gold" (4th	) 0	1	1	2	2. Virginia Tech	0	3	0	3
3. Penn State (1st)	3	0	3	6	3. Michigan	3	3	3	9
4. Arizona (2nd)	3	1	0	4	4. UTSA	0	0	0	0
<ol> <li>Michigan StH vs. Arizona Thur., 10am, Field #7</li> <li>Colorado StH vs. Penn State Thur., 10am, Field #8</li> <li>Penn State-H vs. Michigan S Thur., 4pm, Field #5</li> <li>Arizona-H vs. Colorado St. Thur., 4pm, Field #6</li> <li>Michigan StH vs. Colorado</li> </ol>	t.		0 1 0 0 0 1	Score	<ol> <li>SDSU-H vs. UTSA Thur., 10am, Field #9</li> <li>Virginia Tech-H vs. Michiga Thur., 10am, Field #10</li> <li>Michigan-H vs. SDSU Thur., 4pm, Field 7</li> <li>UTSA-H vs. Virginia Tech Thur., 4pm, Field #8</li> <li>SDSU-H vs. Virginia Tech Fri., 8am, Field #7</li> <li>Michigan-H vs. UTSA Fri., 8am, Field #8</li> </ol>	n		<b>S</b> 1 0 3 0 1 3	0       1       1       4       0       0
Fri., 8am, Field #5 6. Penn State-H vs. Arizona Fri., 8am, Field #6									
6. Penn State-H vs. Arizona Fri., 8am, Field #6	R1	Points R2	R3	Pt. Total	Pool WCD	R1	Points R2	R3	Pt. Total
<ul> <li>6. Penn State-H vs. Arizona Fri., 8am, Field #6</li> <li>Pool WCC</li> <li>1. UCSB</li> </ul>	<b>R1</b>	<b>R2</b>	3	9	1. Florida	1	<b>R2</b>	1	3
<ul> <li>6. Penn State-H vs. Arizona Fri., 8am, Field #6</li> <li>Pool WCC</li> <li>1. UCSB</li> <li>2. Dayton</li> </ul>	<b>R1</b> 3 3	<b>R2</b> 3 3	3 0	9 6	<ol> <li>Florida</li> <li>Colorado "Gold"</li> </ol>	1 3	<b>R2</b> 1 0	1	3
<ul> <li>6. Penn State-H vs. Arizona Fri., 8am, Field #6</li> <li>Pool WCC</li> <li>1. UCSB</li> <li>2. Dayton</li> <li>3. Boston College</li> </ul>	<b>R1</b> 3 3 0	<b>R2</b> 3 3 0	3 0 3	9 6 3	<ol> <li>Florida</li> <li>Colorado "Gold"</li> <li>Cornell</li> </ol>	1 3 0	R2       1       0       1	1 1 1	3 4 2
<ul> <li>6. Penn State-H vs. Arizona Fri., 8am, Field #6</li> <li>Pool WCC</li> <li>1. UCSB</li> <li>2. Dayton</li> <li>3. Boston College</li> </ul>	<b>R1</b> 3 3	<b>R2</b> 3 3	3 0	9 6	<ol> <li>Florida</li> <li>Colorado "Gold"</li> </ol>	1 3	<b>R2</b> 1 0	1	4
<ul> <li>6. Penn State-H vs. Arizona Fri., 8am, Field #6</li> <li>Pool WCC</li> <li>1. UCSB</li> <li>2. Dayton</li> <li>3. Boston College</li> </ul>	<b>R1</b> 3 3 0	<b>R2</b> 3 3 0	3 0 3 0	9 6 3	<ol> <li>Florida</li> <li>Colorado "Gold"</li> <li>Cornell</li> </ol>	1 3 0	R2       1       0       1	1 1 1	3 4 2
<ul> <li>6. Penn State-H vs. Arizona Fri., 8am, Field #6</li> <li>Pool WCC</li> <li>1. UCSB</li> <li>2. Dayton</li> </ul>	<b>R1</b> 3 3 0	<b>R2</b> 3 3 0	3 0 3 0	9 6 3 0	<ol> <li>Florida</li> <li>Colorado "Gold"</li> <li>Cornell</li> </ol>	1 3 0	R2       1       0       1	1 1 1	
<ol> <li>6. Penn State-H vs. Arizona Fri., 8am, Field #6</li> <li>Pool WCC</li> <li>1. UCSB</li> <li>2. Dayton</li> <li>3. Boston College</li> <li>4. North Carolina</li> <li>1. UCSB-H vs. UNC</li> </ol>	<b>R1</b> 3 3 0	<b>R2</b> 3 3 0	3 0 3 0	9 6 3 0 Score	<ol> <li>Florida</li> <li>Colorado "Gold"</li> <li>Cornell</li> <li>Baylor</li> <li>Florida-H vs. Baylor</li> </ol>	1 3 0	R2       1       0       1	1 1 1 1 S	3 4 2 5
<ol> <li>6. Penn State-H vs. Arizona Fri., 8am, Field #6</li> <li>Pool WCC</li> <li>1. UCSB</li> <li>2. Dayton</li> <li>3. Boston College</li> <li>4. North Carolina</li> <li>1. UCSB-H vs. UNC Thur., 12pm, Field #5</li> <li>2. Dayton-H vs. BC Thur., 12pm, Field #6</li> <li>3. BC-H vs. UCSB</li> </ol>	<b>R1</b> 3 3 0	<b>R2</b> 3 3 0	3 0 3 0	9 6 3 0 Score	<ol> <li>Florida</li> <li>Colorado "Gold"</li> <li>Cornell</li> <li>Baylor</li> <li>Florida-H vs. Baylor Thur., 12pm, Field #7</li> <li>Colorado-H vs. Cornell Thur., 12pm, Field #8</li> <li>Cornell-H vs. Florida</li> </ol>	1 3 0	R2       1       0       1	1 1 1 1 2	3 4 2 5 5
<ol> <li>6. Penn State-H vs. Arizona Fri., 8am, Field #6</li> <li>Pool WCC</li> <li>1. UCSB</li> <li>2. Dayton</li> <li>3. Boston College</li> <li>4. North Carolina</li> <li>1. UCSB-H vs. UNC Thur., 12pm, Field #5</li> <li>2. Dayton-H vs. BC Thur., 12pm, Field #6</li> <li>3. BC-H vs. UCSB Thur., 6pm, Field #7</li> <li>4. UNC-H vs. Dayton</li> </ol>	<b>R1</b> 3 3 0	<b>R2</b> 3 3 0	3 0 3 0 8 1	9 6 3 0 Score 0 0	<ol> <li>Florida</li> <li>Colorado "Gold"</li> <li>Cornell</li> <li>Baylor</li> <li>Florida-H vs. Baylor Thur., 12pm, Field #7</li> <li>Colorado-H vs. Cornell Thur., 12pm, Field #8</li> <li>Cornell-H vs. Florida Thur., 6pm, Field #9</li> <li>Baylor-H vs. Colorado</li> </ol>	1 3 0	R2       1       0       1	1 1 1 1 2 3	3 4 2 5 5 6 core 2 0
<ol> <li>6. Penn State-H vs. Arizona Fri., 8am, Field #6</li> <li>Pool WCC</li> <li>1. UCSB</li> <li>2. Dayton</li> <li>3. Boston College</li> <li>4. North Carolina</li> <li>1. UCSB-H vs. UNC Thur., 12pm, Field #5</li> <li>2. Dayton-H vs. BC Thur., 12pm, Field #6</li> <li>3. BC-H vs. UCSB Thur., 6pm, Field #7</li> </ol>	<b>R1</b> 3 3 0	<b>R2</b> 3 3 0	3 0 3 0 8 1 0	9 6 3 0 Score 0 5	<ol> <li>Florida</li> <li>Colorado "Gold"</li> <li>Cornell</li> <li>Baylor</li> <li>Florida-H vs. Baylor Thur., 12pm, Field #7</li> <li>Colorado-H vs. Cornell Thur., 12pm, Field #8</li> <li>Cornell-H vs. Florida Thur., 6pm, Field #9</li> </ol>	1 3 0	R2       1       0       1	1 1 1 1 2 3 1	$\begin{array}{r} 3 \\ \hline 4 \\ \hline 2 \\ \hline 5 \\ \hline 5 \\ \hline \\ 6 \\ \hline \\ 6 \\ \hline \\ 2 \\ \hline \\ 0 \\ \hline \\ 1 \\ \hline \end{array}$



**2008 NCCS National Soccer Championships** 

### Home team wears light jerseys Championship Flight Women's Championship Division





## 2008 NCCS National Soccer Championships Men's Open Division All Tournament Team

Ross Silverstein Emilo Sartari Bart Doudra Ben Harrison Sean Strull Reed Johnson Alex Sohal Jake Haden Mark Iehl Scott Prosch

Cal-Berkeley Cal-Berkeley Northern Iowa Northern Iowa Kansas Cal-Berkeley Cal-Berkeley Northern Iowa Northern Iowa Virginia Tech

**Outstanding Goalkeeper** 

Jasper Drisko

Cal-Berkeley

Ben Smith

MVP Cal-Berkeley



## 2008 NCCS National Soccer Championships Men's Open Division

First team listed for games is home team and wears light jerseys

							-	seys	
<b>Pool MOA</b>		Points			Pool MOB		Points		
	R1	R2	R3	Pt. Total		R1	R2	R3	Pt. Total
1. Kansas	3	0	3	6	1. SDSU	0	3	3	6
2. Towson	1	1	0	2	2. Minnesota State	0	0	0	0
3. Alabama	1	3	3	7	3. Central Washington	3	0	0	3
4. USAFA Prep	0	1	0	1					
									Score
				Score	1. Cal Berkeley-H vs. SDSU Thur., 10am, Field #3			1	0
1. Kansas-H vs. USAFA Thur., 10am, Field #1			1	0	2. Northern Iowa-H vs. Minnes Thur., 10am, Field #4	ota St.		4	0
2. Towson-H vs. Alabama Thur., 10am, Field #2			0	0	3. Central Florida-H vs. Centra Thur., 12pm, Field #3	1 WA		0	1
3. Alabama-H vs. Kansas Thur., 4pm, Field #1			2	1	4. Minnesota StH vs. Cal Berl Thur., 4pm, Field #3	keley		0	5
4. USAFA-H vs. Towson			2	2	5. Central WA-H vs. Northern	Iowa		3	4
Thur., 4pm, Field #2 5. Kansas-H vs. Towson			3	1	Thur., 4pm, Field #4 6. SDSU-H vs. Central Florida			4	0
Fri., 8am, Field #1 6. Alabama-H vs. USAFA			3	0	Thur., 6pm, Field #3 7. Cal Berkeley-H vs. Central V	XΛ		3	2
Fri., 8am, Field #2		L			Fri., 8am, Field #3	NA		-	
					8. Northern Iowa-H vs. SDSU Fri., 8am, Field #4			0	2
					9. Central Florida-H vs. Minner Fri., 10am, Field #3	sota St		2	0
		Points					Points		
Pool MOC	R1	Points R2	R3	Pt. Total	Pool MOD	R1	Points R2	R3	Pt. Total
Pool MOC 1. James Madison (3rd)			<b>R3</b>	Pt. Total	Pool MOD 1. Cal Berkeley	<b>R1</b>			<b>Pt. Total</b> 9
1. James Madison (3rd)	R1	R2		1			R2	R3	
1. James Madison (3rd)	<b>R1</b>	<b>R2</b>	3	4	1. Cal Berkeley	0	<b>R2</b>	<b>R3</b>	
<ol> <li>James Madison (3rd)</li> <li>Auburn (4th)</li> </ol>	<b>R1</b> 1 3	<b>R2</b> 0 0	3	4 3	<ol> <li>Cal Berkeley</li> <li>Northern Iowa</li> </ol>	0	<b>R2</b> 3 0	<b>R3</b> 3 0	9
<ol> <li>James Madison (3rd)</li> <li>Auburn (4th)</li> <li>Louisiana-Lafayette (1st)</li> </ol>	<b>R1</b> 1 3 0	<b>R2</b> 0 0 3	3 0 3	$\begin{array}{c} 4 \\ \hline 3 \\ \hline 6 \end{array}$	<ol> <li>Cal Berkeley</li> <li>Northern Iowa</li> </ol>	0	<b>R2</b> 3 0	<b>R3</b> 3 0 3	9
<ol> <li>James Madison (3rd)</li> <li>Auburn (4th)</li> <li>Louisiana-Lafayette (1st)</li> </ol>	<b>R1</b> 1 3 0	<b>R2</b> 0 0 3	3 0 3		<ol> <li>Cal Berkeley</li> <li>Northern Iowa</li> </ol>	0	<b>R2</b> 3 0	<b>R3</b> 3 0 3	9 6 3
<ol> <li>James Madison (3rd)</li> <li>Auburn (4th)</li> <li>Louisiana-Lafayette (1st)</li> </ol>	<b>R1</b> 1       3       0       1	<b>R2</b> 0 0 3	3 0 3	$\begin{array}{c} 4 \\ \hline 3 \\ \hline 6 \end{array}$	<ol> <li>Cal Berkeley</li> <li>Northern Iowa</li> <li>Central Florida</li> <li>Cal Berkeley-H vs. SDSU Thur., 10am, Field #3</li> <li>Northern Iowa-H vs. Minnes Thur., 10am, Field #4</li> </ol>	0 0 3	<b>R2</b> 3 0	R3       3       0       3	9 6 3 Score
<ol> <li>James Madison (3rd)</li> <li>Auburn (4th)</li> <li>Louisiana-Lafayette (1st)</li> <li>Georgia (2nd)</li> <li>James Madison-H vs. Georg Thur., 12pm, Field #1</li> <li>Auburn-H vs. Louisiana</li> </ol>	<b>R1</b> 1       3       0       1	<b>R2</b> 0 0 3	3 0 3 0	4 3 6 4 Score	<ol> <li>Cal Berkeley</li> <li>Northern Iowa</li> <li>Central Florida</li> <li>Cal Berkeley-H vs. SDSU Thur., 10am, Field #3</li> <li>Northern Iowa-H vs. Minnes Thur., 10am, Field #4</li> <li>Central Florida-H vs. Centra Thur., 12pm, Field #3</li> </ol>	0 0 3 ota St.	<b>R2</b> 3 0	R3       3       0       3	9 6 3 Score 0 0 1
<ol> <li>James Madison (3rd)</li> <li>Auburn (4th)</li> <li>Louisiana-Lafayette (1st)</li> <li>Georgia (2nd)</li> <li>James Madison-H vs. Georg Thur., 12pm, Field #1</li> <li>Auburn-H vs. Louisiana Thur., 12pm, Field #2</li> <li>Louisiana-H vs. James Madi</li> </ol>	<b>R1</b> 1 3 0 1	<b>R2</b> 0 0 3	3 0 3 0	4       3       6       4       Score       0	<ol> <li>Cal Berkeley</li> <li>Northern Iowa</li> <li>Central Florida</li> <li>Cal Berkeley-H vs. SDSU Thur., 10am, Field #3</li> <li>Northern Iowa-H vs. Minnes Thur., 10am, Field #4</li> <li>Central Florida-H vs. Centra</li> </ol>	0 0 3 ota St.	<b>R2</b> 3 0	R3       3       0       3	9 6 3 Score 0 0
<ol> <li>James Madison (3rd)</li> <li>Auburn (4th)</li> <li>Louisiana-Lafayette (1st)</li> <li>Georgia (2nd)</li> <li>James Madison-H vs. Georg Thur., 12pm, Field #1</li> <li>Auburn-H vs. Louisiana Thur., 12pm, Field #2</li> <li>Louisiana-H vs. James Madi Thur., 6pm, Field #1</li> <li>Georgia-H vs. Auburn</li> </ol>	<b>R1</b> 1 3 0 1	<b>R2</b> 0 0 3	3 0 3 0 0 5	4       3       6       4       Score       0       1	<ol> <li>Cal Berkeley</li> <li>Northern Iowa</li> <li>Central Florida</li> <li>Cal Berkeley-H vs. SDSU Thur., 10am, Field #3</li> <li>Northern Iowa-H vs. Minnes Thur., 10am, Field #4</li> <li>Central Florida-H vs. Centra Thur., 12pm, Field #3</li> <li>Minnesota StH vs. Cal Berl</li> </ol>	0 0 3 ota St. 1 WA keley	<b>R2</b> 3 0	R3       3       0       3	9 6 3 Score 0 0 1
<ol> <li>James Madison (3rd)</li> <li>Auburn (4th)</li> <li>Louisiana-Lafayette (1st)</li> <li>Georgia (2nd)</li> <li>James Madison-H vs. Georg Thur., 12pm, Field #1</li> <li>Auburn-H vs. Louisiana Thur., 12pm, Field #2</li> <li>Louisiana-H vs. James Madi Thur., 6pm, Field #1</li> <li>Georgia-H vs. Auburn Thur., 6pm, Field #2</li> <li>James Madison-H vs. Auburn</li> </ol>	<b>R1</b> 1 3 0 1	<b>R2</b> 0 0 3	3 0 3 0 0 5 2	4       3       6       4       Score       0       1       0	<ol> <li>Cal Berkeley</li> <li>Northern Iowa</li> <li>Central Florida</li> <li>Central Florida</li> <li>1. Cal Berkeley-H vs. SDSU Thur., 10am, Field #3</li> <li>2. Northern Iowa-H vs. Minnes Thur., 10am, Field #4</li> <li>3. Central Florida-H vs. Centra Thur., 12pm, Field #3</li> <li>4. Minnesota StH vs. Cal Berl Thur., 4pm, Field #3</li> <li>5. Central WA-H vs. Northern Thur., 4pm, Field #4</li> <li>6. SDSU-H vs. Central Florida</li> </ol>	0 0 3 ota St. 1 WA keley	<b>R2</b> 3 0	R3       3       0       3	9 6 3 Score 0 0 0 1 5
<ol> <li>James Madison (3rd)</li> <li>Auburn (4th)</li> <li>Louisiana-Lafayette (1st)</li> <li>Georgia (2nd)</li> <li>James Madison-H vs. Georg Thur., 12pm, Field #1</li> <li>Auburn-H vs. Louisiana Thur., 12pm, Field #2</li> <li>Louisiana-H vs. James Madi Thur., 6pm, Field #1</li> <li>Georgia-H vs. Auburn Thur., 6pm, Field #2</li> <li>James Madison-H vs. Auburn Fri., 10am, Field #1</li> <li>Louisiana-H vs. Georgia</li> </ol>	<b>R1</b> 1 3 0 1	<b>R2</b> 0 0 3	3 0 3 0 0 5 2 1	4       3       6       4       5core       0       1       0       0       0       0	<ol> <li>Cal Berkeley</li> <li>Northern Iowa</li> <li>Central Florida</li> <li>Central Florida</li> <li>1. Cal Berkeley-H vs. SDSU Thur., 10am, Field #3</li> <li>2. Northern Iowa-H vs. Minnes Thur., 10am, Field #4</li> <li>3. Central Florida-H vs. Centra Thur., 12pm, Field #3</li> <li>4. Minnesota StH vs. Cal Berl Thur., 4pm, Field #3</li> <li>5. Central WA-H vs. Northern Thur., 4pm, Field #4</li> </ol>	0 0 3 ota St. 1 WA keley Iowa	<b>R2</b> 3 0	R3       3       0       3	9 6 3 Score 0 0 0 1 5 4
<ol> <li>James Madison (3rd)</li> <li>Auburn (4th)</li> <li>Louisiana-Lafayette (1st)</li> <li>Georgia (2nd)</li> <li>James Madison-H vs. Georg Thur., 12pm, Field #1</li> <li>Auburn-H vs. Louisiana Thur., 12pm, Field #2</li> <li>Louisiana-H vs. James Madi Thur., 6pm, Field #1</li> <li>Georgia-H vs. Auburn Thur., 6pm, Field #2</li> <li>James Madison-H vs. Auburn Fri., 10am, Field #1</li> </ol>	<b>R1</b> 1 3 0 1	<b>R2</b> 0 0 3	3 0 3 0 0 5 2 1 1	4       3       6       4       5core       0       1       0       0       0       0       0       0       0       0	<ol> <li>Cal Berkeley</li> <li>Northern Iowa</li> <li>Central Florida</li> <li>Central Florida</li> <li>1. Cal Berkeley-H vs. SDSU Thur., 10am, Field #3</li> <li>2. Northern Iowa-H vs. Minnes Thur., 10am, Field #4</li> <li>3. Central Florida-H vs. Centra Thur., 12pm, Field #3</li> <li>4. Minnesota StH vs. Cal Berl Thur., 4pm, Field #3</li> <li>5. Central WA-H vs. Northern Thur., 4pm, Field #4</li> <li>6. SDSU-H vs. Central Florida Thur., 6pm, Field #3</li> <li>7. Cal Berkeley-H vs. Central V</li> </ol>	0 0 3 ota St. 1 WA keley Iowa	<b>R2</b> 3 0	R3         3         0         3         1         4         0         3         4         0         3         4	9 6 3 Score 0 0 0 1 5 4 0

<b>Pool MOE</b>	Points			Sco	ore
	R1 R2 R3 Pt. Total	1. Virginia Tech-H Thur., 10 am, Field		1	1
<ol> <li>Virginia Tech</li> <li>Iowa State</li> </ol>	$ \begin{array}{c ccccccccccccccccccccccccccccccccccc$	2. Samford-H vs. Io Thur., 10 am, Field		0	1
		3. Iowa StH vs. Vi Thur., 6pm, Field #	rginia Tech	0	0
3. Villanova 4. Samford	$ \begin{array}{c ccccccccccccccccccccccccccccccccccc$	4. Villanova-H vs. S	Samford	2	0
. Samora		Thur., 6 pm, Field 5. Virginia Tech-H	vs. Samford	1	0
		Fri., 10 am, Field # 6. Iowa StH vs. Vi Fri., 10 am , Field #	llanova	1	2
YNIRSA. NCCS	Ch	V'S OPEN D ampionship e team wears lig	Flight		
Scoring Method: Pool Play - Per Game a. Win = 3 points b. Tie = 1 points c. Loss = 0 points	<ol> <li>The winner in head to head com</li> <li>High point differential (goals sc Maximum of 5 points from any on</li> <li>Most goals for.</li> <li>Fewest goals against.</li> <li>Most total wins.</li> </ol>	cored minus goals allowed)	Penalty Kick proceeminutes prior to the Quarterfinal or Sem 8) If a three-way tie through 5, a three-w teams that tie in the	e exists within a brack way coin flip will be co coin flip will compet	teen (15) e appropriate et after steps onducted. The e in NCAA
San Diego State Univ.	6) Most shut outs.		ing to NCAA Penal	minate one team prior ty Kicks with the third f the NCAA Penalty I	d team. The
Position 1 (Home) MOQ1 Friday 4pm Field 1	Virginia Tech (2-1)	7	determined at the fi		
Virginia Tech. Univ.					
Position 2		Cal Berkeley (	4-1)		
Cal Berkeley	MOS1 Saturday 9am Field #7	(Home)			
Position 3 (Home)					
MOQ2 Friday 4pm Field #2	Cal Berkeley (3-2, OT)				
Univ. of Alabama	(Home)				
Position 4				Cal Berkeley	(5-0)
Villanova		MOF Saturday 2pm	Field #8	Men's Open Ch	· · ·
Position 5 (Home)				1	-
MOQ3 Friday 6pm Field #3	Northern Iowa (2-1, 4-2 PK)	]			
Univ. Northern Iowa					
Position 6 Univ. of Kansas	MOS2 Saturday 9am Field #8	Northern Iowa	(4-1)		
Position 7 (Home)					
	Kansas (2-1)				
MOO4 Eriday from Field #4					
MOQ4 Friday 6pm Field #4	(Home)	_			

The winner of each pool will advance and 3 wild card teams will advance. The three wild card teams will advance based on the scoring method described below. Top three point getters and ties will be broken by the procedures listed. (Maximum of two teams from any one pool team bracket will be numbered from top to bottom 1 - 8. Wild card teams will be placed in positions 2, 6 and 7 based on procedures below. This will be done starting at the top of the bracket. Once this is completed, the pool winners from the same pools as wild card teams in position 6 and 7, will be placed in position 3 and 4. The pool winner from the same pool as the wild card team in position 2 will be placed in position 5. Position 1 and 8 will be filled by the pool winners that did not have a wild card team advance. This will be done using the procedures spelled out below. The winner even if point totals indicate otherwise. Position in the bracket will not be determined until the completion of play and wild card teams are identified.) The eight of this procedure will be placed in position 1 and the other team will get position 8. This procedure will ensure that a pool winner and their wild card team wouldn't meet again until the finals. Also, it allows random and fair placement once play is completed. A representative of teams from the open divisions should remain at the results area until the bracket has been filled.



Natalie Amoto Megan Miemiec Jenna Blackman Liza Woodward Jacqueline Liu Corey Rovzar Kalin Werner Rebecca Mendez Patricia Lombardi Zulma Munoz

## 2008 NCCS National Soccer Championships Women's Open Division All Tournament Team

East Carolina East Carolina James Madison James Madison Cal-Berkeley UCLA UCLA UCLA East Carolina Cal-Berkeley

#### **Outstanding Goalkeeper**

Kristina Ferrigno

UCLA

Kyrstie Wade

MVP UCLA



# 2008 NCCS National Soccer Championships **Women's Open Division** First team listed for games is home team and wears light jerseys

<b>Pool WOA</b>		Points			Pool WOB	Points			
	R1	R2	R3	Pt. Total		R1	R2	R3	Pt. Total
. Colorado St. "Green"	3	0	0	3	1. Villanova (1st)	3	3	3	9
2. Towson	3	3	3	9	2. Illinois (2nd)	3	3	0	6
. Middle Tennessee	0	3	3	6	3. Truman State (3rd)	0	0	1	1
. Iowa State	0	0	0	0	4. Alabama (4th)	0	0	1	1
				Score					
1 Calarada St. II.a. Jama St.			3	2			<b></b>		Score
1. Colorado StH vs. Iowa St. Thur., 8am, Field #9			2	0	1. Villanova-H vs. Alabama Thur., 8am, Field #11			3	0
2. Towson-H vs. Middle Tennes Thur., 8am, Field #10	see				2. Illinois-H vs. Truman State Thur., 8am, Field #12			2	0
3. Middle Tennessee-H vs. Colo Thur., 4pm, Field #9	orado S		3	1	3. Truman State-H vs. Villanova			0	4
4. Iowa StH vs. Towson Thur., 4pm, Field #10			0	4	<b>Thur., 4pm, Field #11</b> 4. Alabama-H vs. Illinois			4	0
5. Colorado StH vs. Towson			0	2	<b>Thur., 4pm, Field #12</b> 5. Villanova-H vs. Illinois			1	0
Fri., 8am, Field #9 6. Middle Tennessee-H vs. Iowa St.			5	1	Fri., 8am, Field #11 6 Truman State - H vs. Alabama			2	2
	Fri., 8am, Field #10		5 1		6. Truman State -H vs. Alabama				
					Fri., 8am, Field #12				
Fri., 8am, Field #10		Point	s				Points		
	R1	Point R2	s R3	Pt. Total	Fri., 8am, Field #12	R1	Points R2	R3	Pt. Tota
Fri., 8am, Field #10	<b>R1</b>			Pt. Total		<b>R1</b> 3		<b>R3</b>	Pt. Tota 9
Fri., 8am, Field #10 Pool WOC		R2	R3	7	Pool WOD		R2		
Fri., 8am, Field #10 Pool WOC 1. Colorado "Black" 2. UCLA 3. Kansas	3	<b>R2</b>	<b>R3</b>	6	Pool WOD 1. Cal Berkeley (1st)	3	<b>R2</b>	3 0 0	9
Fri., 8am, Field #10 Pool WOC 1. Colorado "Black" 2. UCLA	3	<b>R2</b> 3 3	<b>R3</b> 0 3	6 9	Pool WOD 1. Cal Berkeley (1st) 2. Virginia	3	<b>R2</b> 3 1	3	9 4
Fri., 8am, Field #10 Pool WOC 1. Colorado "Black" 2. UCLA 3. Kansas	3 3 0	R2       3       3       0	R3       0       3       3	$\begin{array}{c} 6 \\ \hline 9 \\ \hline 3 \end{array}$	Pool WOD 1. Cal Berkeley (1st) 2. Virginia 3. BYE	3 3 0	<b>R2</b> 3 1 0	3 0 0 3	
Fri., 8am, Field #10 Pool WOC 1. Colorado "Black" 2. UCLA 3. Kansas	3 3 0	R2       3       3       0	R3       0       3       3       0	$\begin{array}{c} 6 \\ \hline 9 \\ \hline 3 \end{array}$	Pool WOD 1. Cal Berkeley (1st) 2. Virginia 3. BYE	3 3 0	<b>R2</b> 3 1 0	3 0 0 3	9 4 0 4 Score
Fri., 8am, Field #10 Pool WOC 1. Colorado "Black" 2. UCLA 3. Kansas 4. Central Florida 1. Colorado-H vs. Central Flor	3 3 0 0	R2       3       3       0	R3       0       3       3       0	$ \begin{array}{c} 6 \\ 9 \\ 3 \\ 0 \end{array} $	Pool WOD         1. Cal Berkeley (1st)         2. Virginia         3. BYE         4. Texas State         1. Cal-H vs. Texas St.	3 3 0	<b>R2</b> 3 1 0	3 0 0 3	
Fri., 8am, Field #10 Pool WOC 1. Colorado "Black" 2. UCLA 3. Kansas 4. Central Florida 1. Colorado-H vs. Central Flor Thur., 10am, Field #11 2. UCLA-H vs. Kansas	3 3 0 0	R2       3       3       0	R3 0 3 3 0 0	6 9 3 0 Score	Pool WOD         1. Cal Berkeley (1st)         2. Virginia         3. BYE         4. Texas State         1. Cal-H vs. Texas St.         Thur., 12pm, Field #9         2. Virginia-H vs. BYE	3 3 0	<b>R2</b> 3 1 0	3 0 0 3	9 4 0 4 Score
Fri., 8am, Field #10 Pool WOC 1. Colorado "Black" 2. UCLA 3. Kansas 4. Central Florida 1. Colorado-H vs. Central Flor Thur., 10am, Field #11 2. UCLA-H vs. Kansas Thur., 10am, Field #12	3 3 0 0	R2       3       3       0	R3           0           3           0           2	6 9 3 0 Score	Pool WOD         1. Cal Berkeley (1st)         2. Virginia         3. BYE         4. Texas State         1. Cal-H vs. Texas St.         Thur., 12pm, Field #9         2. Virginia-H vs. BYE         Thur., 12pm,	3 3 0	<b>R2</b> 3 1 0	3 0 0 3 2	9 4 0 4 Score
Fri., 8am, Field #10 Pool WOC 1. Colorado "Black" 2. UCLA 3. Kansas 4. Central Florida 1. Colorado-H vs. Central Flor Thur., 10am, Field #11 2. UCLA-H vs. Kansas Thur., 10am, Field #12 3. Kansas-H vs. Colorado Thur., 6pm, Field #11	3 3 0 0	R2       3       3       0	R3           0           3           0           2           4	6 9 3 0 Score 0 1	Pool WOD         1. Cal Berkeley (1st)         2. Virginia         3. BYE         4. Texas State         1. Cal-H vs. Texas St.         Thur., 12pm, Field #9         2. Virginia-H vs. BYE         Thur., 12pm,         3. BYE-H vs. Cal         Thur., 8pm,	3 3 0	<b>R2</b> 3 1 0	3 0 3 3	9 4 0 4 5 <b>core</b> 1 -
Fri., 8am, Field #10 Pool WOC 1. Colorado "Black" 2. UCLA 3. Kansas 4. Central Florida 1. Colorado-H vs. Central Flor Thur., 10am, Field #11 2. UCLA-H vs. Kansas Thur., 10am, Field #12 3. Kansas-H vs. Colorado Thur., 6pm, Field #11 4. Central Florida-H vs. UCLA Thur., 6pm, Field #12	3 3 0 0	R2       3       3       0	R3       0       3       0       2       4       0	6       9       3       0       Score       0       1       2	Pool WOD         1. Cal Berkeley (1st)         2. Virginia         3. BYE         4. Texas State         1. Cal-H vs. Texas St.         Thur., 12pm, Field #9         2. Virginia-H vs. BYE         Thur., 12pm,         3. BYE-H vs. Cal         Thur., 8pm,         4. Texas StH vs. Virginia         Thur., 8pm, Field #9	3 3 0	<b>R2</b> 3 1 0	3 0 0 3 2 	9 4 0 4 Score 1 -
Fri., 8am, Field #10 Pool WOC 1. Colorado "Black" 2. UCLA 3. Kansas 4. Central Florida 1. Colorado-H vs. Central Flor Thur., 10am, Field #11 2. UCLA-H vs. Kansas Thur., 10am, Field #12 3. Kansas-H vs. Colorado Thur., 6pm, Field #11 4. Central Florida-H vs. UCLA	3 3 0 0	R2       3       3       0	R3         0         3         0         2         4         0         1	6       9       3       0       Score       0       1       2       5	Pool WOD         1. Cal Berkeley (1st)         2. Virginia         3. BYE         4. Texas State         1. Cal-H vs. Texas St.         Thur., 12pm, Field #9         2. Virginia-H vs. BYE         Thur., 12pm,         3. BYE-H vs. Cal         Thur., 8pm,         4. Texas StH vs. Virginia	3 3 0	<b>R2</b> 3 1 0	3 0 3 3 2 	9 4 0 4 5core 1 

## Pool WOE

- 1. James Madison (1st)
- 2. University of Miami (3rd)
- 3. Missouri (4th)
- 4. East Carolina (2nd)

	Points		
R1	R2	R3	Pt. Total
1	3	3	7
3	0	0	3
0	0	0	0
1	3	3	7

- 1. James Madison-H vs. East Carolina Thur., 12pm, Field #4
- 2. Miami-H vs. Missouri Thur., 12pm, Field #10
- 3. Missouri-H vs. James Madison Thur., 8pm, Field #10
- 4. East Carolina-H vs. Miami Thur., 6pm, Field #4
- 5. James Madison-H vs. Miami Fri., 12pm, Field #10
- 6. Missouri-H vs. East Carolina Fri., 10am, Field #4

0	0
2	1
0	4
2	1
6	0
0	2

Score



## WOMEN'S OPEN DIVISON Championship Flight Home team wears light jerseys

The winner of each pool will advance and 3 wild card teams will advance. The three wild card teams will advance based on the scoring method described below. Top three point getters and ties will be broken by the procedures listed. (Maximum of two teams from any one pool even if point totals indicate otherwise. Position in the bracket will not be determined until the completion of play and wild card teams are identified.) The eight team bracket will be numbered from top to bottom 1 - 8. Wild card teams will be placed in positions 2, 6 and 7 based on procedures below. This will be done starting at the top of the bracket. Once this is completed, the pool winners from the same pools as wild card teams in position 6 and 7, will be placed in position 3 and 4. The pool winner from the same pool as the wild card team in position 2 will be placed in position 1. The winner of this procedure will be placed in position 1 and 8 will be filled by the pool winners that did not have a wild card team advance. This will be done using the procedures spelled out below. The winner of this procedure will be placed in position 1 and the other team will get position 8. This procedure will ensure that a pool winner and their wild card team wouldn't meet again until the finals. Also, it allows random and fair placement once play is completed. A representative of teams from the open divisions should remain at the results area until the bracket has been filled.

